

LITHIUM IRON BATTERIES

Model: SL50-LI



12.8



12.8V SOAh

The world's leading battery brand

E 🖓 🖞 & 🎭 🖫 🗛 h 🔥 🛹 🕅 🚥 🔒 🦛 🦐 💸 💼

www.starmaxbatteries.com

Model: SL50-LI

Features Of LiFePO4 Battery

Longer Cycle Life: Offers up to 20 times longer cycle life and five times longer float/calendar life than lead acid battery, helping to minimize replacement cost and reduce total cost of ownership.

Lighter Weight: About 40% of the weight of a comparable lead acid battery. A 'drop in' replacement for lead acid batteries.

Higher Power: Delivers twice power of lead acid battery, even high discharge rate, while maintaining high energy capacity.

Wider Temperature Range: -20 C~60 C.

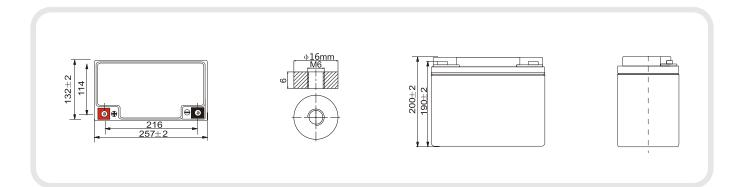
Superior Safety: Lithium Iron Phosphate chemistry eliminates the risk of explosion or combustion due to high impact, overcharging or short circuit situation.



Typical Applications

- Wheelchairs and scooters
- Solar/wind energy storage
- Back-up power for small UPS
- Golf trolleys & buggies
- Electric bikes
- Tools

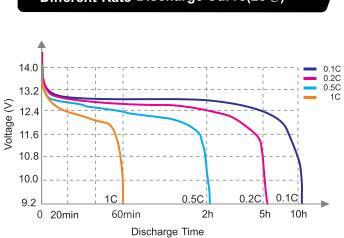
Physical Dimension-mm





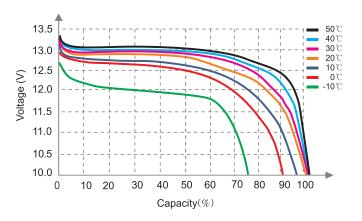
Specifications

Electrical Characteristics	Nominal Voltage	12.8V
	Nominal Capacity	50.0Ah
	Energy	640Wh
	Internal Resistance(AC)	≤30mΩ
	Cycle Life	>2000 cycles @1C 100%DOD
	Months Self Discharge	<3%
	Efficiency of Charge	100% @0.5C
	Efficiency of Discharge	96~99% @1C
Standard Charge	Charge Voltage	14.6±0.2V
	Charge Mode	0.2C to 14.6V, then 14.6V, charge current to 0.02C (CC/CV)
	Charge Current	25.0A
	Max. Charge Current	50.0A
	Charge Cut-off Voltage	14.6V±0.2V
Standard Discharge	Rated Discharge Current	25.0A
	Max. Discharge Current	50.0A
	Discharge Cut-off Voltage	10.0V
Environmental	Charge Temperature	0°C to 55°C (32F to 131F) @60±25% Relative Humidity
	Discharge Temperature	-20°C to 60°C (-4F to 140F) @60±25% Relative Humidity
	Storage Temperature	-20°C to 40°C (-4F to 113F) @60±25% Relative Humidity
	IP Class	IP65
Mechanical	Plastic Case	ABS
	Approx. Dimensions	257mm*132mm*200mm (10.12in.*5.20in.*7.87in.)
	Approx. Weight	7.00kg (15.43lbs)
	Terminal	M6



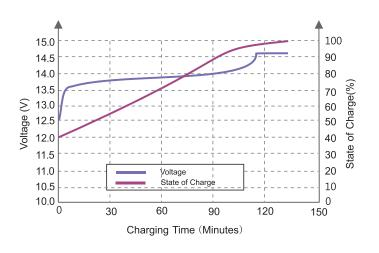
Different Rate Discharge Curve(25℃)

Different Temperature Discharge Curve(0.5C)

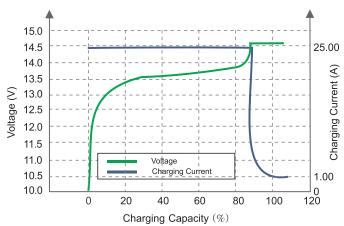




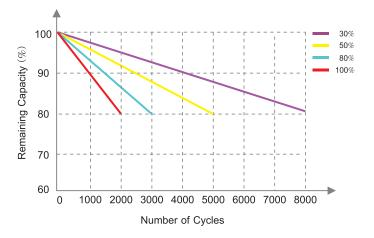
State of Charge Curve(0.5C, 25℃)



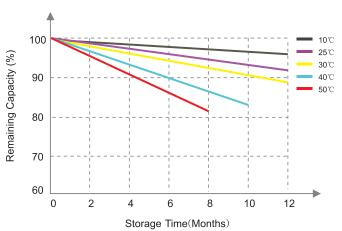
Charging Characteristics(0.5C, 25℃)



Different DOD Discharge Cycle Life Curve(1C)



Different Temperature Self Discharge Curve







Ø

Starmax Corporation

1585 Cliveden Avenue, Delta, British Columbia V3M 6M1, Canada **Phone:** +1 888 669 1310 **Email:** info@starmaxbatteries.com Website: www.starmaxbatteries.com

