

BATTERIES

Model: SL40-LI



The world's leading battery brand



LITHIUM IRON PHOSPHATE (LIFEPO4) BATTERY

Model: SL40-LI

Features Of LiFePO4 Battery

Longer Cycle Life: Offers up to 20 times longer cycle life and five times longer float/calendar life than lead acid battery, helping to minimize replacement cost and reduce total cost of ownership.

Lighter Weight: About 40% of the weight of a comparable lead acid battery. A 'drop in' replacement for lead acid batteries.

Higher Power: Delivers twice power of lead acid battery, even high discharge rate, while maintaining high energy capacity.

Wider Temperature Range: -20 C~60 C.

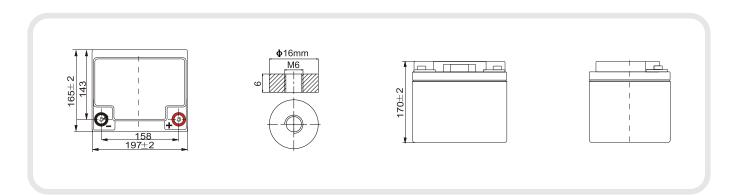
Superior Safety: Lithium Iron Phosphate chemistry eliminates the risk of explosion or combustion due to high impact, overcharging or short circuit situation.



Typical Applications

- Wheelchairs and scooters
- Solar/wind energy storage
- Back-up power for small UPS
- Golf trolleys & buggies
- Electric bikes
- Tools

Physical Dimension-mm





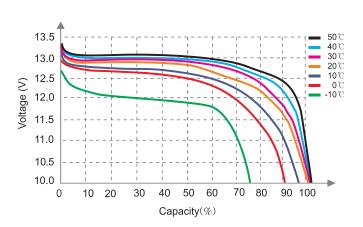
Specifications

Electrical Characteristics	Nominal Voltage	12.8V
	Nominal Capacity	40.0Ah
	Energy	512Wh
	Internal Resistance(AC)	≤30mΩ
	Cycle Life	>2000 cycles @1C 100%DOD
	Months Self Discharge	<3%
	Efficiency of Charge	100% @0.5C
	Efficiency of Discharge	96~99% @1C
Standard Charge	Charge Voltage	14.6±0.2V
	Charge Mode	0.2C to 14.6V, then 14.6V, charge current to 0.02C (CC/CV)
	Charge Current	20.0A
	Max. Charge Current	40.0A
	Charge Cut-off Voltage	14.6V±0.2V
Standard Discharge	Rated Discharge Current	204.0A
	Max. Discharge Current	40.0A
	Discharge Cut-off Voltage	10.0V
Environmental	Charge Temperature	0°C to 55°C (32F to 131F) @60±25% Relative Humidity
	Discharge Temperature	-20°C to 60°C (-4F to 140F) @60±25% Relative Humidity
	Storage Temperature	-20°C to 40°C (-4F to 113F) @60±25% Relative Humidity
	IP Class	IP65
Mechanical	Plastic Case	ABS
	Approx. Dimensions	197mm*165mm*170mm(7.76in.*6.50in.*6.69in.)
	Approx. Weight	5.40kg (11.90lbs)
	Terminal	M6

Different Rate Discharge Curve(25℃)

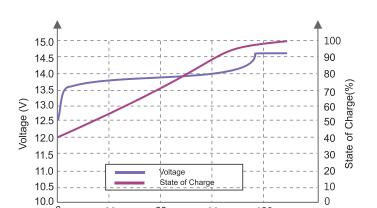
14.0 13.2 12.4 10.0 10.8 10.0 9.2 0 20min 60min 2h 5h 10h Discharge Time

Different Temperature Discharge Curve(0.5C)

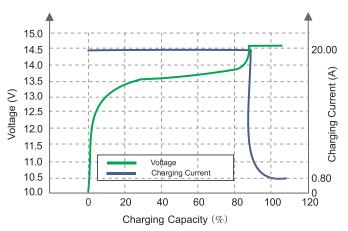




State of Charge Curve(0.5C, 25℃)



Charging Characteristics(0.5C, 25°C)



Different DOD Discharge Cycle Life Curve(1C)

Charging Time (Minutes)

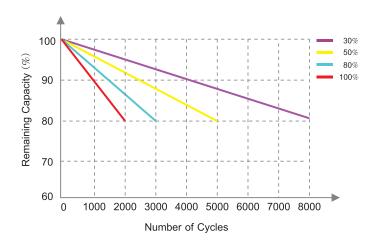
90

120

150

60

30



Different Temperature Self Discharge Curve

