



DEEP CYCLE FLOODED BATTERIES

ST6-225 (6 Volts)



DEEP CYCLE FLOODED BATTERY

ST6-225

APPLICATIONS

Widely used in low-speed electric vehicles such as golf carts, sightseeing cars, patrol cars, electric tricycles, aerial work platforms, floor cleaning machines, forklift trucks, marine & RV, oil & gas, renewable energy and others.

SPECIAL FEATURES

- ∀ High density plates and reinforced grid design withstand continual deep cycling
- ✓ Long cycle serve life, strong recovery ability of deep discharge
- Ø Rugged vibration-resistant construction withstands heavy-duty use making it durable
- High energy, low internal resistance, low-self discharge, no noise, easy to operate
- ▼ Touch polypropylene case and cover increases resistance to breakage protecting the equipment and it service life
- The special alloy and separator material improves the corrosion resistance of the plate, reduces water consumption, increases the service life of the battery and good deep discharge performance

SPECIFICATIONS

BCI	Model	Voltage	C ₅	C ₂₀	75A	Dimensions (mm)				Weight
						L	W	Н	TH	(kg)
GC2	ST6-225	6	180Ah	225Ah	115min	261±1	182±1	254±1	254±1	28.0





MODEL	ST6-225
VOLTAGE	6
MATERIAL	Polypropylene
DIMENSIONS	Inches (mm)
BATTERY	Deep-Cycle Flooded/Wet Lead-Acid Battery
COLOR	Black

6 VOLT

CHARGING INSTRUCTIONS

CHARGER VOLTAGE SETTINGS (AT 77°F/25°C)					
SYSTEM VOLTAGE	6V	12V	24V	36V	48V
Bulk Charge	7.41	14.82	29.64	44.46	59.28
Float Charge	6.75	13.50	27.00	40.50	54.00
Equalize Charge	8.10	16.20	32.40	48.60	64.80

- **⊘** High density lead paste for grids to ensure long life cycle performance
- ❷ Multiple alloy formula for grids, to ensure the long life and reliability
- ✓ Long life, high power, good vibration resistance, small self-discharge, good at high and low temperature environment, adaptability, charging acceptance ability
- ▼ Do not install or charge batteries in a sealed or non-ventilated compartment. Constant or overcharging will damage the battery and shorten its life as with any battery

V-MIC-SOC-INSTRUCTIONS

CAPACITY%	CONCENTRATION	CELL VOLTAGE	6 VOLT	8 VOLT	8 VOLT
100	1.289	2.134	6.40	8.54	12.80
90	1.268	2.113	6.34	8.45	12.68
80	1.246	2.091	6.27	8.36	12.55
70	1.225	2.070	6.21	8.28	12.42
60	1.204	2.049	6.15	8.20	12.29
50	1.178	2023	6.07	8.09	12.14
40	1.152	1.997	5.99	7.99	11.98
30	1.128	1.973	5.92	7.89	11.84
20	1.102	1.947	5.84	7.79	11.68
10	1.078	1.923	5.77	7.69	11.54

RECYCLE RESPONSIBLY








OPERATIONAL DATA


OPERATING TEMPERATURE	SELF DISCHARGE
-20°C~45°C(-4°F~113°F)	5 – 15%/month based on
Keep the SOC ≥ 60% if	storage temperature
lower than 0°C	conditions


TERMINAL


H(mm)	38
Nm(Nm)	10.7
BOLT SPECIFICATION	M8 (Metric)

Charging characteristic (25°C)















Starmax Corporation

1585 Cliveden Avenue, Delta, British Columbia V3M 6M1, Canada

Phone: +1 888 669 1310

Email: info@starmaxbatteries.com Website: www.starmaxbatteries.com











